

# THE LANDON II

4 BED | 3 BATH



#### **ELEVATION A**



**ELEVATION B** 



**ELEVATION C** 

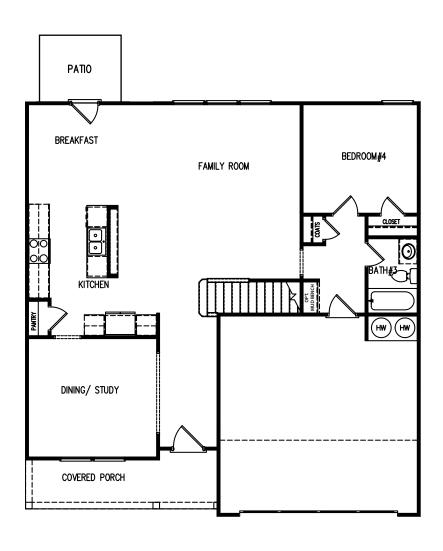


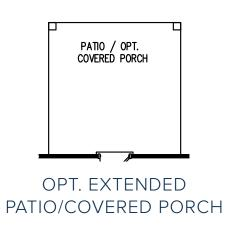


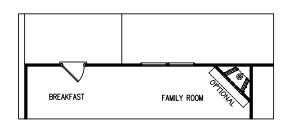


## THE LANDON II

4 BED | 3 BATH







OPT. CORNER FIREPLACE

MAIN FLOOR

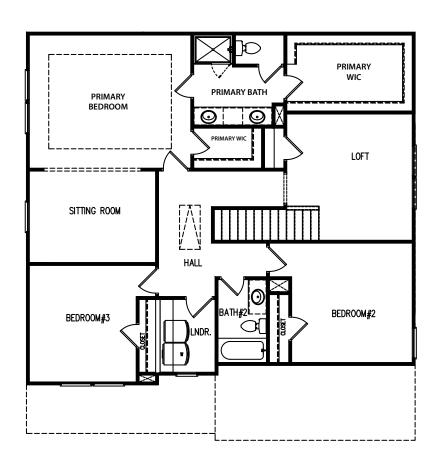




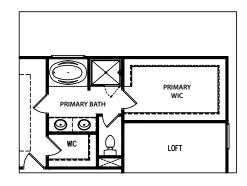


## THE LANDON II

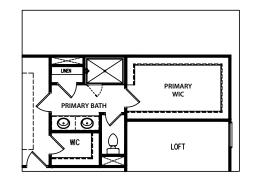
#### 4 BED | 3 BATH



SECOND FLOOR



OPT. PRIMARY BATH WITH SHOWER AND GARDEN TUB



OPT. PRIMARY BATH SUPER SHOWER



